

Life Safety Systems









Anderson Hall is equipped with:

- •Fire Detection
- Evacuation Alarms
- •Fire Sprinklers

All fire alarms are monitored by Public Safety

Life Safety Systems DOR RELEASE EMERGENCY PULL DOWN

Anderson Hall is equipped with:

- Emergency Door releases that will unlock doors for exit and sound the security alarm
- Public Address System that alerts all areas of the building
- Emergency Call boxes/Buttons in Elevator Lobbies and Elevators that contact Public Safety Dispatcher
- AED in the First Floor Lobby and 4th Floor Lobby

Fire Safety Maps

Maps of relevant Fire safety equipment, Evacuation routes, and Areas of Rescue Assistance

LEGEND Anderson Hall - FIRE EXITINGUISHER **1st Floor** - ALARM PULL STATION **♣** -A.E.D. 128 127 126 125 120D 120E 118B 118A 120C 111 112A 113A 102 108 106 104 FIRE 120B = 120F 118 116A 120A 116 STAIR 4 123C 107 STAIR 1 115D 103D 103A 123 119 115 121 105 107A 101 103B 119A 103C 123B 123A STAIR 3-FIRE FIRE STAIR 2

Anderson Hall 2nd Floor

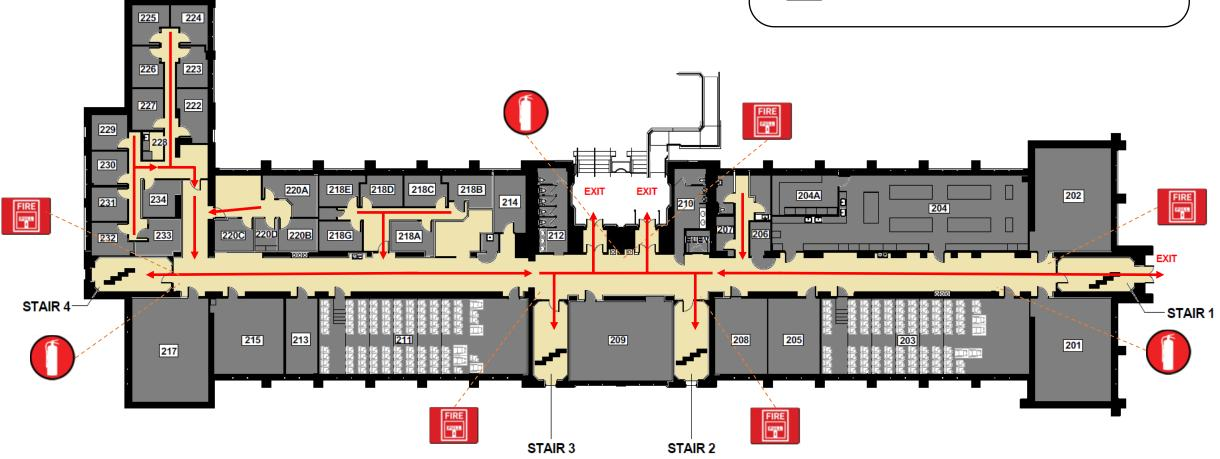




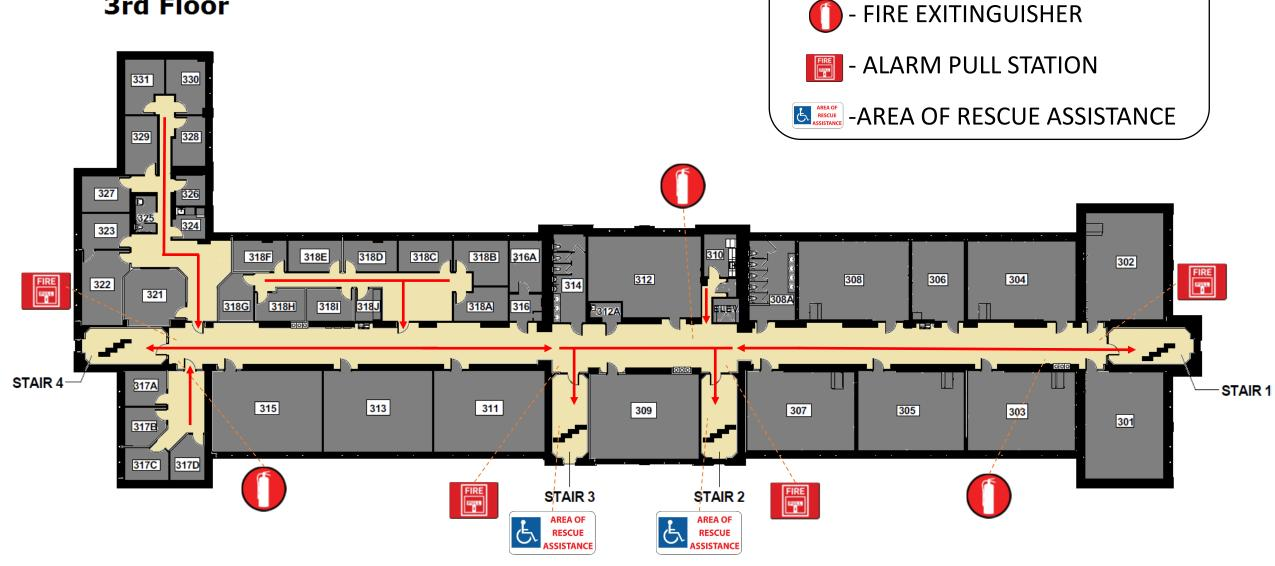
- FIRE EXITINGUISHER



🗒 - ALARM PULL STATION

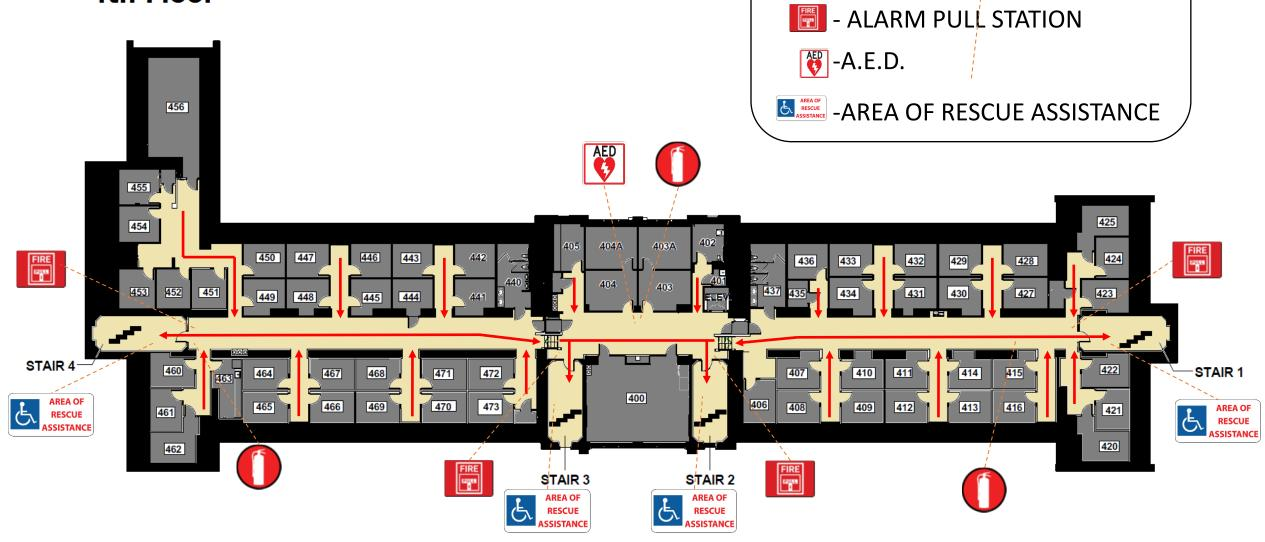






LEGEND

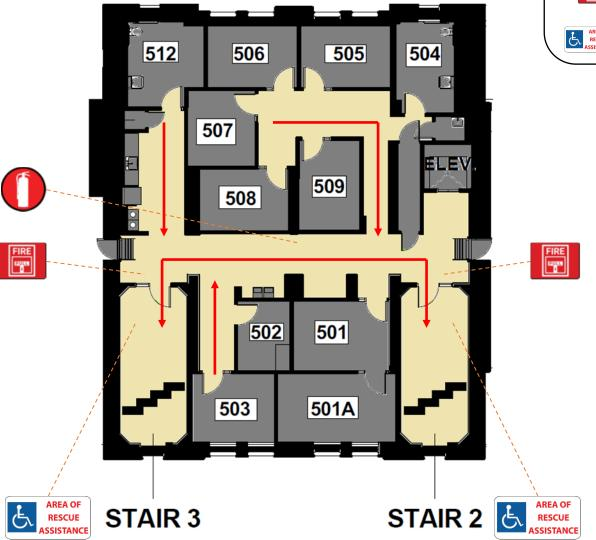
Anderson Hall 4th Floor



LEGEND

- FIRE EXITINGUISHER

Anderson Hall 5th Floor



LEGEND



- FIRE EXITINGUISHER



- ALARM PULL STATION



LA AREA OF RESCUE ASSISTANCE



Designated Meeting Place

North exits - On the lawn between Ruby Jones and Recitation
South exits- On the lawn in front of Ram Statue
Do not gather in the parking lot or between Anderson and Recitation
Managers should take attendance of their employees
Faculty with classes should take attendance of their students





Reporting a Fire

If you discover smoke or flame, immediately initiate the following actions:

- Activate the fire alarm system by pulling a manual pull station or verbally notify the building's occupants of the fire if the alarm system is not functioning.
- Evacuate from the building and report to the Designated Meeting Location and await further instruction from a Public Safety representative.
- Even if the fire alarm system has already been activated, (at safe distance from the fire) contact the Public Safety Department at 610-436-3311 to report the fire.





If the building fire alarm activates:

- All occupants are required to evacuate immediately by using the closest available exit point. Evacuations should be conducted in a calm and orderly manner.
- When evacuating the building, only take essential belongings. This includes items such as keys, WCU ID, wallets, purses, coats, medications, etc.
- When evacuating the building, remember to turn off lights and close doors to rooms as you leave.

Evacuation by Fire Alarm

Building Fire Alarm



- While evacuating remind others to leave the building and ask if they need assistance. If you are unable to assist or they are unwilling to evacuate; continue evacuating yourself and notify Public Safety of their location.
- Proceed to the Designated Meeting Location and stay there
- Upon receiving an "ALL CLEAR" from Public Safety, staff will assist occupants with reentry into the building

Evacuation by Fire Alarm

Building Fire Alarm

Anyone who needs assistance evacuating

- Occupants that cannot evacuate the building on their own should proceed to the closest Area of Rescue Assistance or the landing of an enclosed stairway
- After arriving at the Area of Rescue Assistance or the landing of an enclosed stairway, contact Public Safety at (610) 436-3311 to advise them of your location
- If getting to the Area of Rescue Assistance is not possible, stay in your room with the door closed. Contact Public Safety at (610) 436-3311 and let the dispatcher know your location
- Before an emergency, Environmental Health & Safety can help you identify egress routes, Areas of Rescue Assistance, and develop a personal evacuation plan. (610) 436-3333

Additional Fire Safety Information

Please visit <u>Fire Safety page on WCUPA.EDU</u>

• If you have questions or concerns; Contact Environmental Health & Safety at 610-436-3333



