

















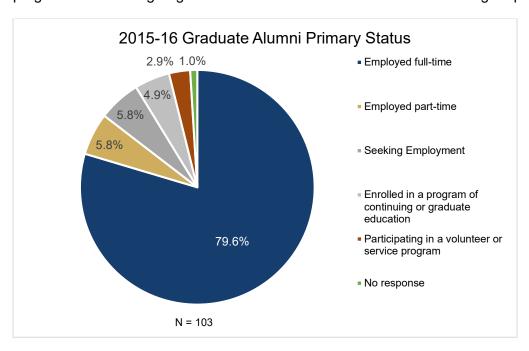




## West Chester University of Pennsylvania: 2015-16 Graduate Alumni Survey

The 2015-16 Graduate Alumni Survey was administered to 723 graduate degree recipients during the spring of 2018 with the goal of capturing overall satisfaction, employment-search experience, post-graduation employment and/or continuing education, and the importance of various skills acquired while a graduate student.

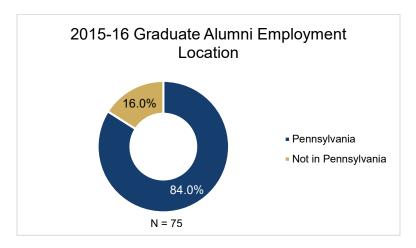
A total of 103 graduate alumni responded to the survey for an overall response rate of 14% and 10 were recipients of a \$10 Amazon.com gift card offered by the State System as an incentive for participation. Of those 103 graduate alumni, 79.6% were employed full-time, while an additional 5% were enrolled in a program of continuing or graduate education. Less than 6% were seeking employment.



14.2% Response Rate

A total of 103 alumni responded to the 2015-16 Graduate Alumni Survey

Of those graduate alumni who were employed and provided employment information, 84% were employed in Pennsylvania.



84% employed in PA

Of those graduate alumni who provided a location of employment, most are employed in PA

## PENNSYLVANIA'S STATE SYSTEM OF HIGHER EDUCATION















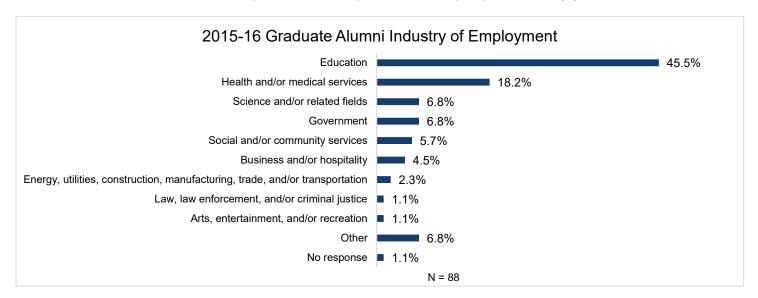




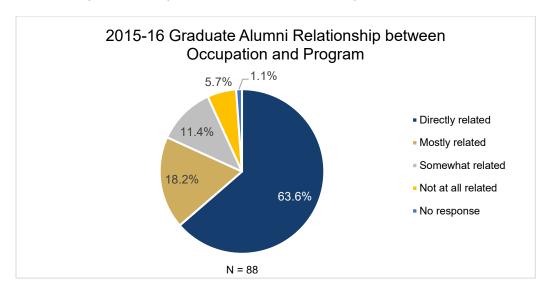




The education industry, science and/or related fields industry, and health and/or medical services industry, the employed over 70% of graduate alumni. The agriculture, forestry, fishing, and hunting industry, communication and/or media industry and the military did not employ any responding graduate alumni.



Less than 6% of employed graduate alumni said their occupation is unrelated to their program/area of study, while over 63% said their job is directly related to their area of study.



## PENNSYLVANIA'S STATE SYSTEM OF HIGHER EDUCATION















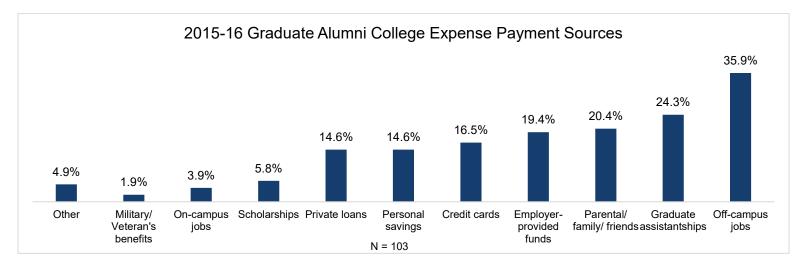




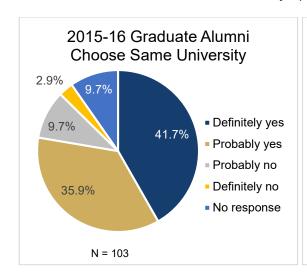


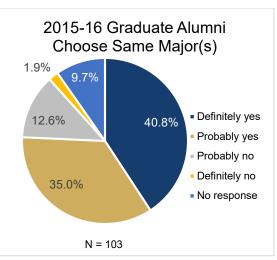


The top five sources for graduate alumni to cover their college expenses excluding Federal and/or State financial aid were from off-campus jobs (36%), graduate assistantships (24%), parental/family/friends contributions (20%), employer-provided funds (19%), and credit cards (17%).



Overall, 78% of graduate alumni said they would choose the same university again if they had to do it over, while 76% would choose the same major(s).





## 77.7% would choose same University If they had to do it over again, while 75.7% would choose the same major