

















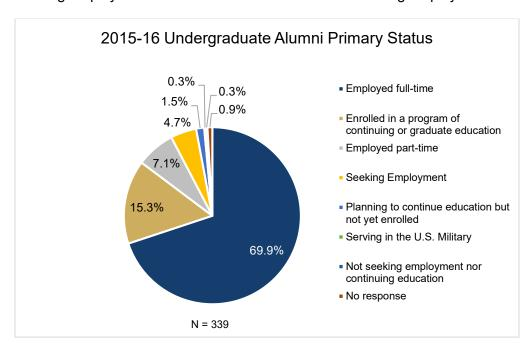




West Chester University of Pennsylvania: 2015-16 Undergraduate Alumni Survey

The 2015-16 Undergraduate Alumni Survey was administered to 3,071 undergraduate degree recipients during the spring of 2018 with the goal of capturing overall satisfaction, employment-search experience, post-graduation employment and/or continuing education, and the importance of various skills acquired while an undergraduate.

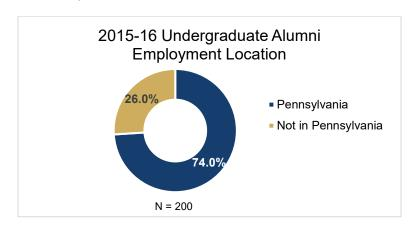
A total of 339 undergraduate alumni responded to the survey for an overall response rate of 11% and 10 were recipients of a \$10 Amazon.com gift card offered by the State System as an incentive for participation. Of those 339 undergraduate alumni, nearly 70% were employed full-time, while an additional 15% were enrolled in a program of continuing or graduate education. Less than 5% were seeking employment and less than 1% were neither seeking employment nor continuing their education.



11% Response Rate

A total of 339 alumni responded to the 2015-16 Undergraduate Alumni Survey

Of those undergraduate alumni who were employed and provided employment information, 74% were employed in Pennsylvania.



74% employed in PA

Of those undergraduate alumni who provided a location of employment, most are employed in PA

PENNSYLVANIA'S STATE SYSTEM OF HIGHER EDUCATION















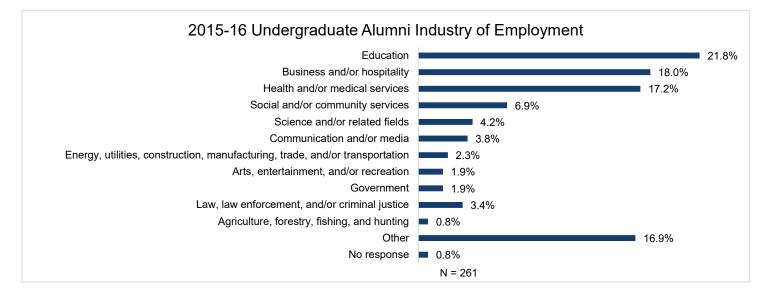




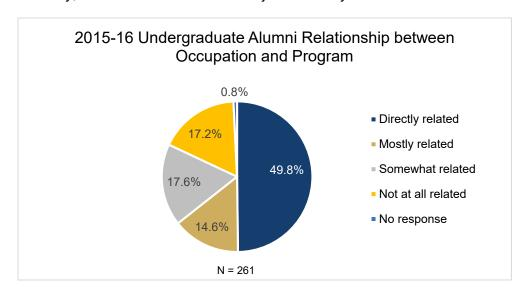




The education industry, business and/or hospitality industry, and health and/or medical services industry employed over 57% of undergraduate alumni. The agriculture, forestry, fishing, and hunting industry; and the military employed the least number of responding undergraduate alumni.



Less than 18% of employed undergraduate alumni said their occupation is unrelated to their program/area of study, while almost 50% said their job is directly related to their area of study.



PENNSYLVANIA'S STATE SYSTEM OF HIGHER EDUCATION















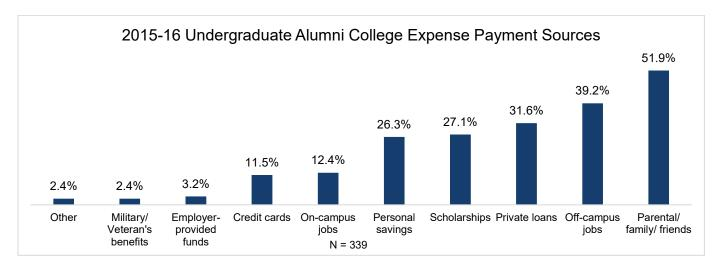




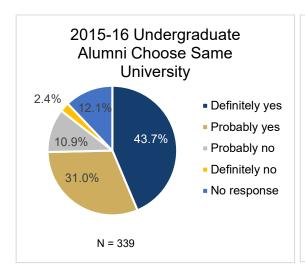


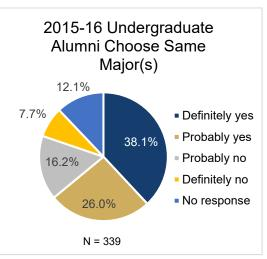


The top five sources for undergraduate alumni to cover their college expenses excluding Federal and/or State financial aid were from parental/family/friends contributions (52%), off-campus jobs (39%), private loans (32%), scholarships (27%), and personal savings (26%).



Overall, 75% of undergraduate alumni said they would choose the same university again if they had to do it over, while 64% would choose the same major(s).





74.6% would choose same University

If they had to do it over again, while 64% would choose the same major